

Title	Student Financial Aid and Support Update		
Staff lead	Rachelle Sharpe	Becky Thompson	
Position	Deputy Director	Student Financial Aid Director	
Email	rachelles@wsac.wa.gov	beckyt@wsac.wa.gov	
Phone	360.753.7872	360.753.7840	
Synopsis	The Council will receive an update on the primary financial aid programs, including State Need Grant and College Bound Scholarship. Recent data related to student borrowing will be included. In addition, staff will share a brief overview related to FAFSA filing and outreach efforts.		
Guiding questions	How does the information help improve understanding of the financial aid metrics within the affordability framework? Does the data reveal areas in need of attention that might be appropriate for inclusion in the 2017 strategic action plan?		
Possible council action	Information/Discussion Approve/Adopt Other:		
Documents and attachments	Brief/Report PowerPoint Third-party materials Other		



Student Financial Aid & Access

Rachelle Sharpe, PhD Deputy Director Becky Thompson Student Financial Aid Director

Council Meeting

February 10, 2016

WASHINGTON STUDENT ACHIEVEMENT COUNCIL EDUCATION , OPPORTUNITY , RESULTS



EVALUATING FINANCIAL AID IS AN IMPORTANT PART OF THE AFFORDABILITY FRAMEWORK

Paying for postsecondary education has three major components.

Costs

Include tuition and fees, books, room and board, etc.

Aid

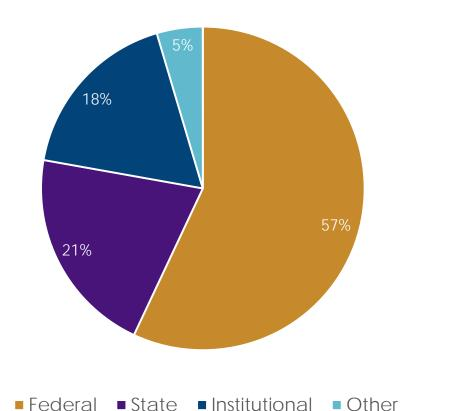
The system by which some costs are reduced or waived, lowering total cost for recipients.

Student Options

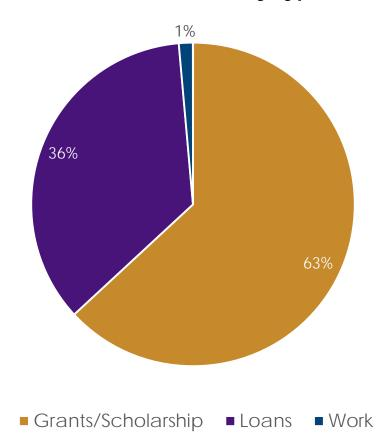
Students then have to decide how to pay for their net costs, the cost remaining after any aid is applied. They can work, borrow, attend part-time, choose different institutions, etc.

NEARLY \$2 BILLION IN AID SERVING WASHINGTON Undergraduates

2014-15 Total Aid by Source



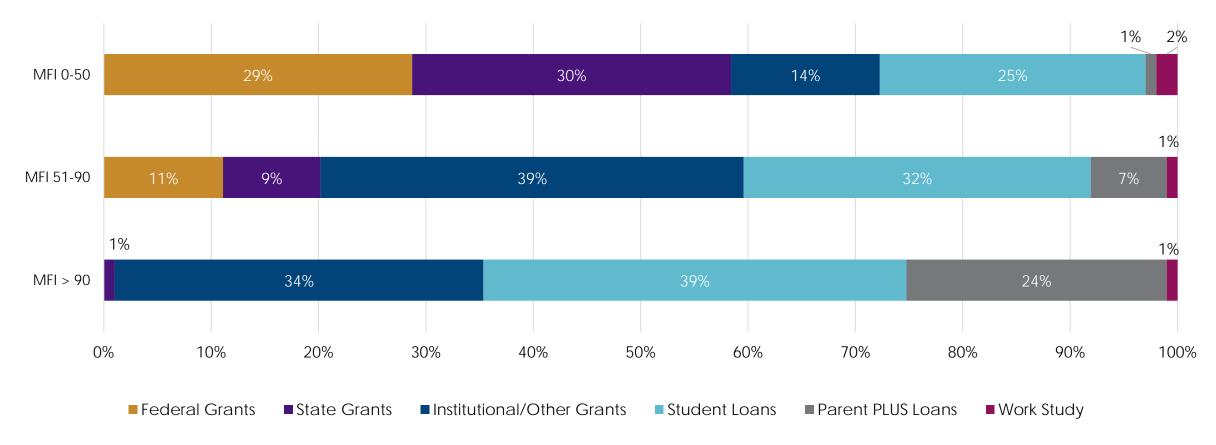
2014-15 Total Aid by Type



Washington Student Achievement Council. Unit Record Report, 2014-15. [WA resident undergraduate need-based recipients]. R:KL

PORTION OF TOTAL DOLLARS BY AID TYPE VARIES BY INCOME

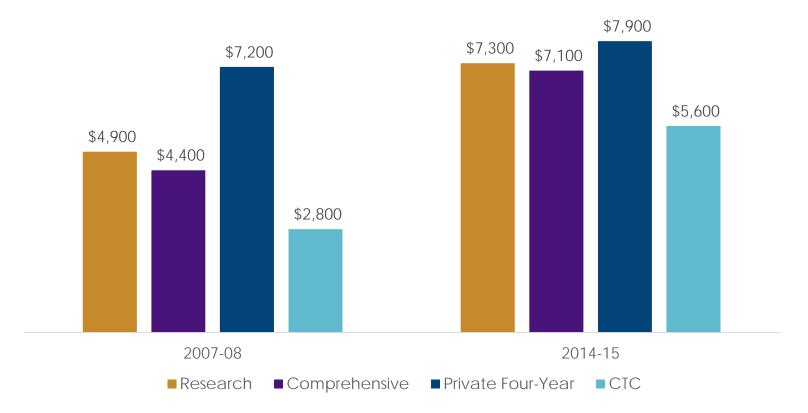
Portion of Financial Aid by MFI 2013-14



Washington Student Achievement Council. Unit Record Report, 2013-14. [WA resident undergraduate full-time full year need-based recipients]. R:KL



Resident Undergraduate Borrowers with Need



Washington Student Achievement Council. Unit Record Report, 2007-08 & 2014-15. [WA resident undergraduate need-based recipients, PLUS loans excluded]. R:KL



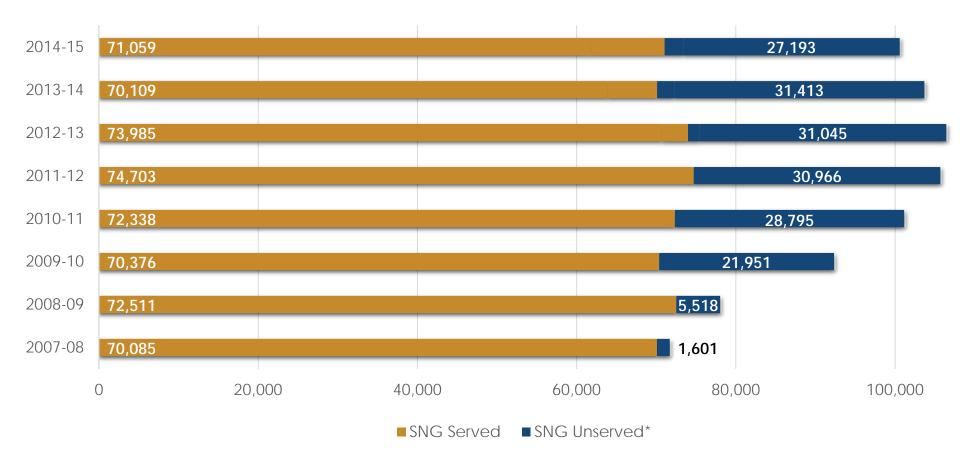
2014-15 Student and Parent Borrowing					
	Total	Average Annual Amount	Students		
Resident Undergraduates	\$631 Million	\$6,800	93,400		
Parent PLUS (Res. UG)	\$142 Million	\$13,300	10,700		
Private Loans (Res. UG)	\$33 Million	\$10,600	3,100		
Graduate Level	\$439 Million	\$25,100	17,500		

Washington Student Achievement Council. Annual Unit Record Report, 2014-15. R:KL



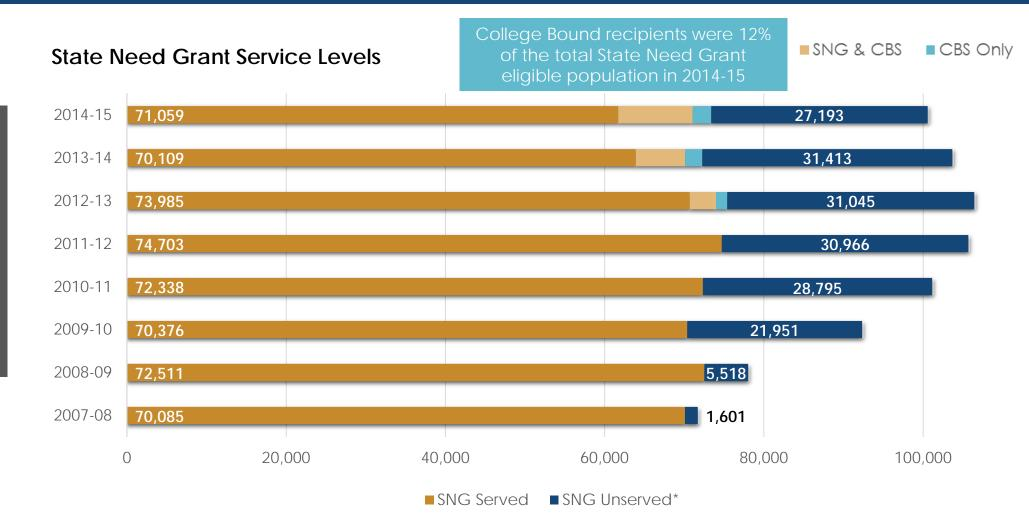
State Need Grant Service Levels

Although enrollments have declined in the two-year sector, total eligible students remain high.



WSAC Final Interim Report, 2007-08 to 2014-15. Unserved data for 2012-13 through 2014-15 reflect coordination policy in the 2015 operating budget. R:KL



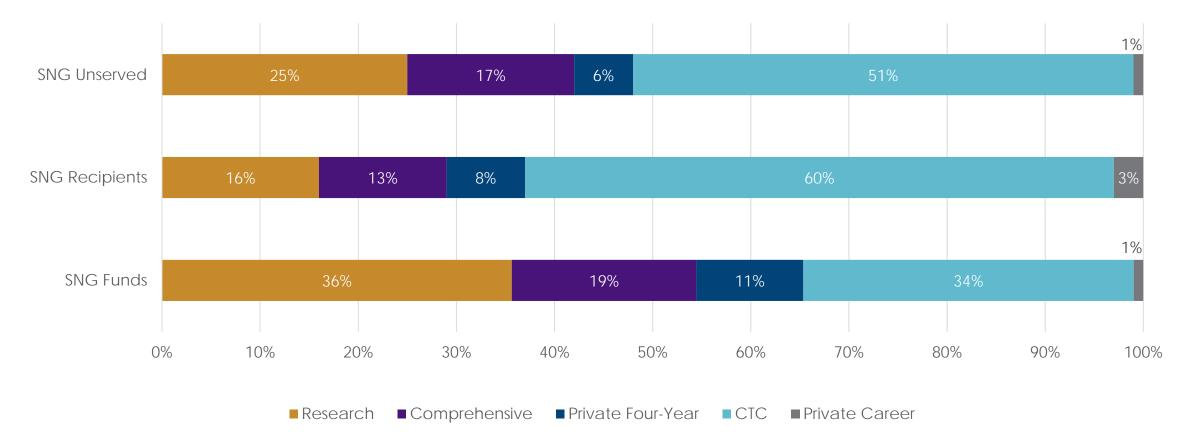


Although enrollments have declined in the two-year sector, total eligible students remain high.

WSAC Final Interim Report, 2007-08 to 2014-15. Unserved data for 2012-13 through 2014-15 reflect coordination policy in the 2015 operating budget. R:KL

Dollars are Tied to Award Amounts and Enrollments

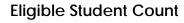
State Need Grant Service by Sector 2014-15

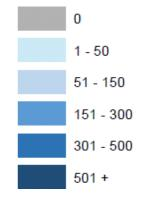


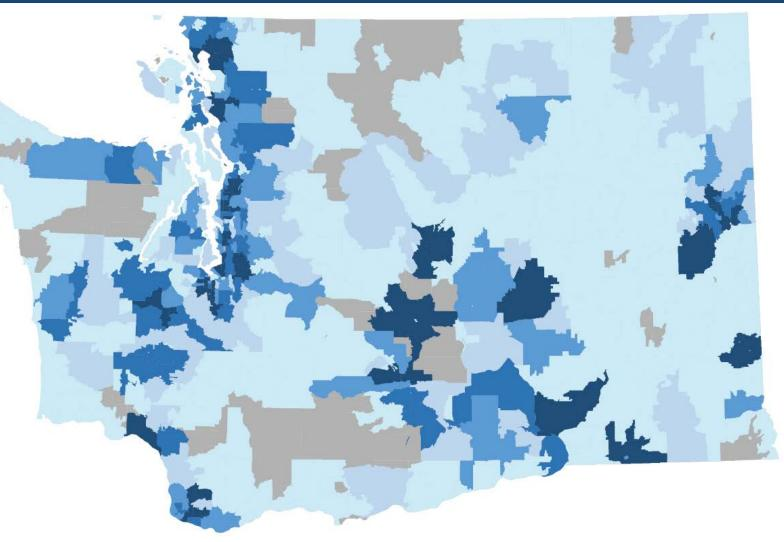
Washington Student Achievement Council. Final Interim Report 2014-15. R:KL

STATE NEED GRANT STUDENTS ARE FROM NEARLY EVERY REGION OF THE STATE

State Need Grant (SNG) Eligible Students in 2014-15





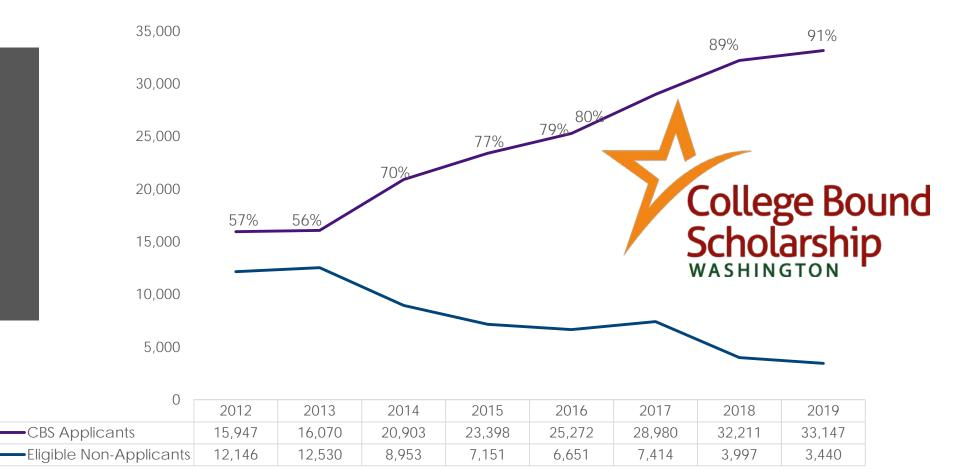


Washington Student Achievement Council. Final Interim Report 2014-15 and FAFSA. Note: Data are arranged by student's permanent address zip code.



Applications up 34 percentage points over seven years.

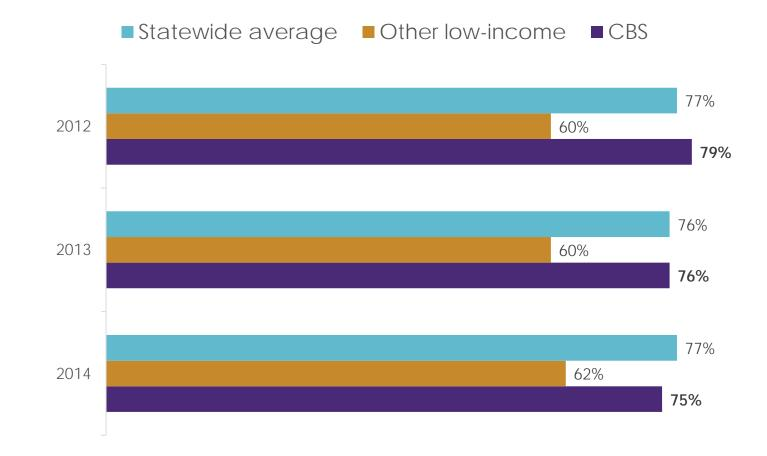
As of January 2016, over 227,000 students have applied.



Source: Washington Student Achievement Council CBS Applicant Data and Annual Press Release, October 2015. OSPI State Report Card (2006-07 to 2012-13). R:KL

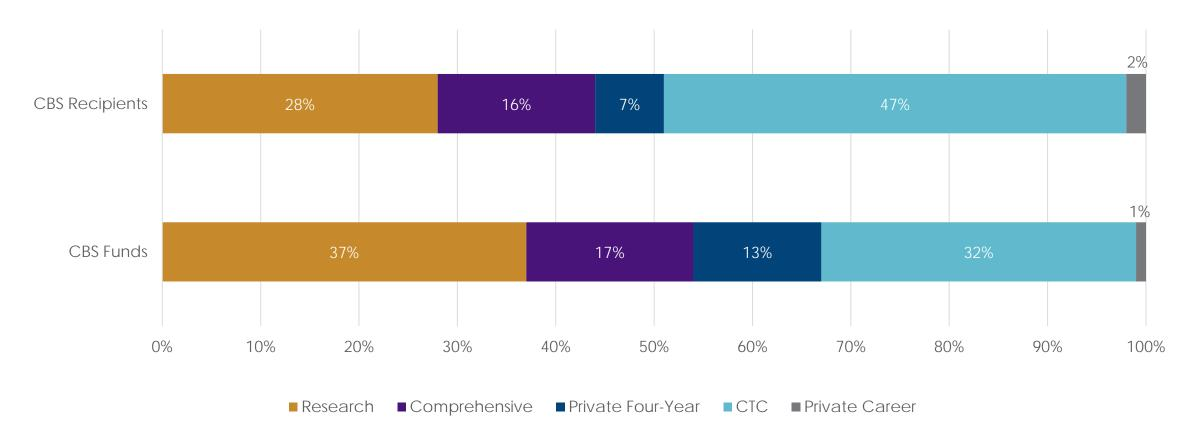


Graduation rates for CBS students are at least ten percentage points higher than those of their non-CBS low-income peers.



Over Half of College Bound Students Are in Four-Year Institutions

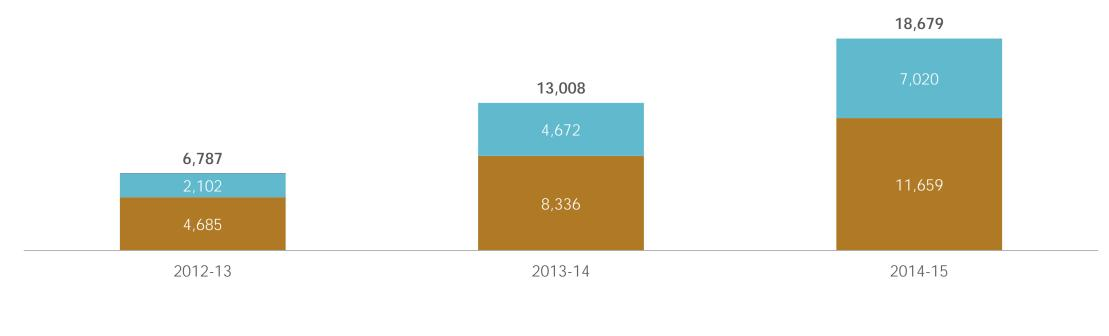
College Bound Service by Sector 2014-15



Washington Student Achievement Council. Final Interim Report 2014-15. R:KL



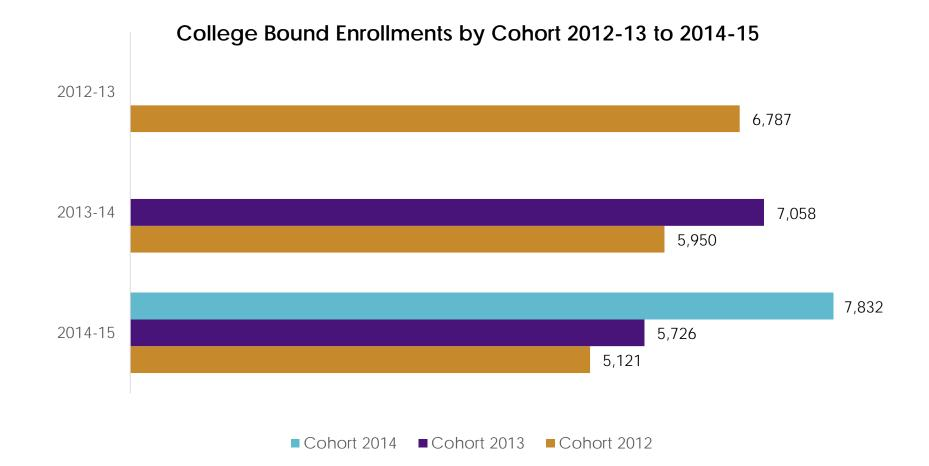
College Bound Scholarship Enrollments 2012-13 to 2014-15



■ Recipients ■ Other

WSAC. CBS applicant data, Interim Report, Unit Record Report, and National Student Clearinghouse. Records met pledge requirements and matched to FAFSA. R:KL





WSAC. CBS applicant data, Interim Report, Unit Record Report, and National Student Clearinghouse. Records met pledge requirements and matched to FAFSA. R:KL



Comprehensive support program serving youth from foster care.



400 students served each year

Students receive scholarship funding

Institutions provide support services

College Success Foundation

- Served over 190 students with intensive services
- Engaged over 400 professionals in training
- Provided mentoring on ten campuses



A public-private partnership providing employment and funding to eligible students.

4,473 students received \$12.5 million in 2014-15

- Employers hire, train, and mentor college students.
- Employers preview talent while supporting business needs.
- Program leverages private funding to serve more students.
 - Up to 40 percent of total wages covered by employers
 - About 1,000 participating employers



Health Professionals Loan Repayment

- State and federal programs provide assistance to health professionals serving in critical shortage areas
- 22 professionals served with federal program in 2015-16
- 50 professionals anticipated with state program in 2015-16

Alternative Routes and Retooling for Teachers

- Supports prospective and current teachers obtaining initial teaching certificate or shortage area endorsements
- 270 students in 2015-16

Aerospace Loan

- Loans for short training programs leading to employment in the aerospace industry
- 90 students anticipated in 2015-16

WSAC collaborates with 67 institutions to administer student financial aid programs

- Interface College and Trinity Lutheran College school closures this year
- Victoria Academy has been approved, and several institutions have applied, including City University

Revising rules for need-based programs; delay to incorporate recent legal guidance

Recent overhaul of secure web-based portal system to incorporate all need-based programs

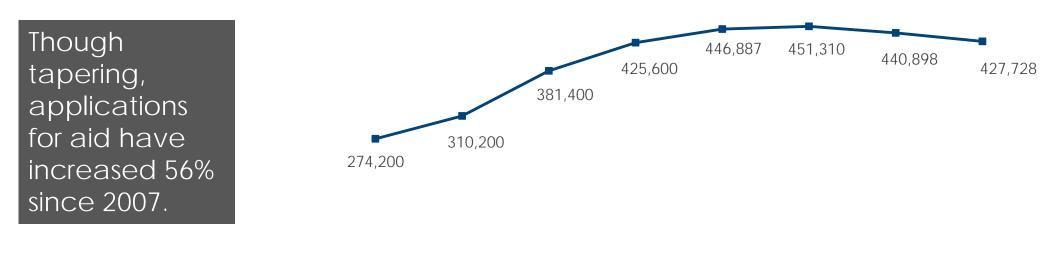
- Revamped receivables and added more intuitive payment request screens
- Incorporated the distribution model

SFA Partner is provided quarterly, with timely and robust information for aid administrators

WSAC and institutions achieved 100% coordination with CBS as of November report



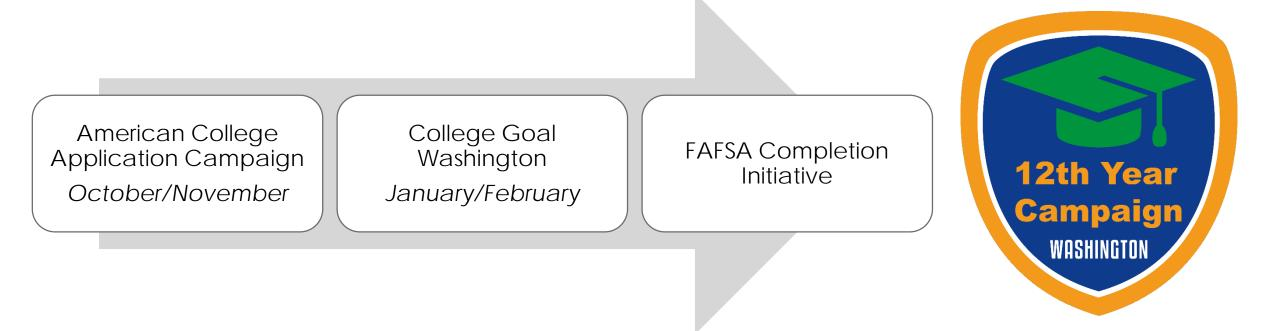
FAFSA Filing by Washington Residents



2007-08 2008-09 2009-10 2010-11 2011-12 2012-13 2013-14 2014-15

U.S. Department of Education. Free Application for Federal Student Aid (FAFSA) Records. [WA residents]. R:KL







The FAFSA Completion Initiative allows participating districts access to student-specific FAFSA completion information for their students.

This data allows FAFSA completion intervention at the school level.

Background:

- First Lady's Reach Higher Initiative and FAFSA Completion Challenge.
- Over 85% of districts have returned data usage agreements in first months to access the portal.
- Publically available aggregate FAFSA filing data: <u>http://www.bit.do/FAFSACompletionData</u>







What it does:

Offered \$41.6 million in scholarships last year.

Matches scholarships to interests and goals.

Web-based; can be used in school, libraries, or at home and contains no ads or SPAM.

Is a **free** resource for Washington students or residents attending college outside of Washington.

Who it helps:

33% of scholarships require a GPA higher than 3.0.

62% of listings are not based on financial need.

81% do not require the FAFSA.

27% of scholarships listed are renewable.





The goal of GEAR UP is to increase the number of students who enroll and succeed in postsecondary education. Program objectives include:

Increase the academic performance and preparation for postsecondary education for GEAR UP students.



Increase the rate of high school graduation and participation in postsecondary education for GEAR UP students.



Increase GEAR UP students' and their families' knowledge of postsecondary education options, preparation, and financing.



College Bound Scholarship









Smarter Scholarship Matches

